

LOADER CRANE AK 206.3E



ECONOMICAL, FLEXIBLE, STRONG



max: 18298 lbs



max: 40.1 ft



max: 4496 psi

WWW.ATLASGMBH.COM

EQUIPMENT OPTIONS





Our cranes are certified to DIN EN ISO 9001 : 2008.



Brick Stack Grapples



Easily visible LED operation status indication.

Tools

The appropriate tool for every task: classic pallet forks or a modern container discharging system — we will provide you with everything that you will need for the optimal crane operation.



Pallet Fork



Quickly mountable grab head piece.





Grabber



Orange Peel Grapple



Brightly illuminated LED headlight for high visibility in the working area.



The oil cooler with a thermal switch enables the long and continual work of the crane in cases of extreme and hard tasks.





The automatic central lubrication system guarantees lubrication process in regular intervals. Optionally as a semi- or a complete system. Easy to maintain and time-saving.



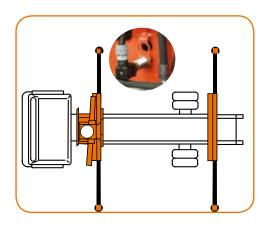
Easy operation of the safety hook for the lateral latching device of the outrigger support.





Hose reel for good coils of hoses.

MONITORING OF THE STABILIZING SUPPORT



Electr. monitoring of the stabilizing support wide and the slewing range



Ilnternal hose routing, good protection for hoses.





Oil Tank



(EAW) in accordance with EN 12999



Quick-release couplings for quick tool changes.



SUPPORTING LEGS

ATLAS proposes various design versions depending on the requirements for support in the relevant situation. The ATLAS typical square outriggers guarantee the highest level of stability.





LED light strips on the supporting leg for increased safety.



Support leg automatically slewed through rack and pinion.

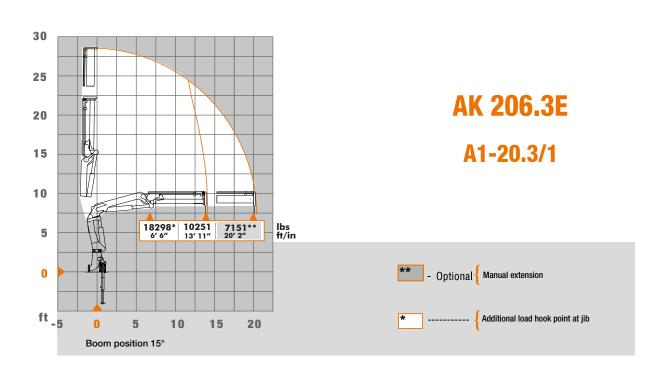
Additional outriggers with various support distances and support force for maximum stability. The additional outriggers of the cranes of our E-crane series can be controlled also via a wireless link.

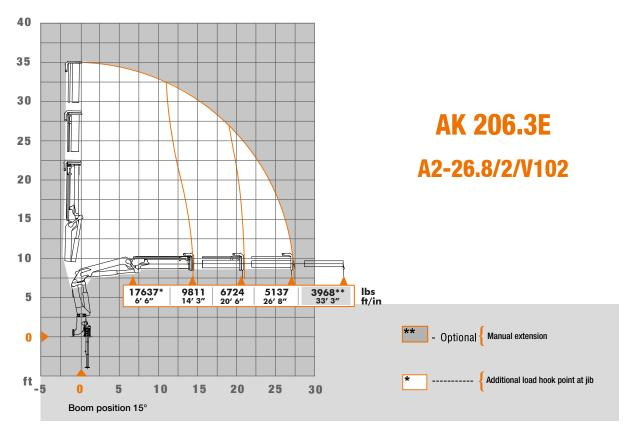


Screw-on square supporting leg.

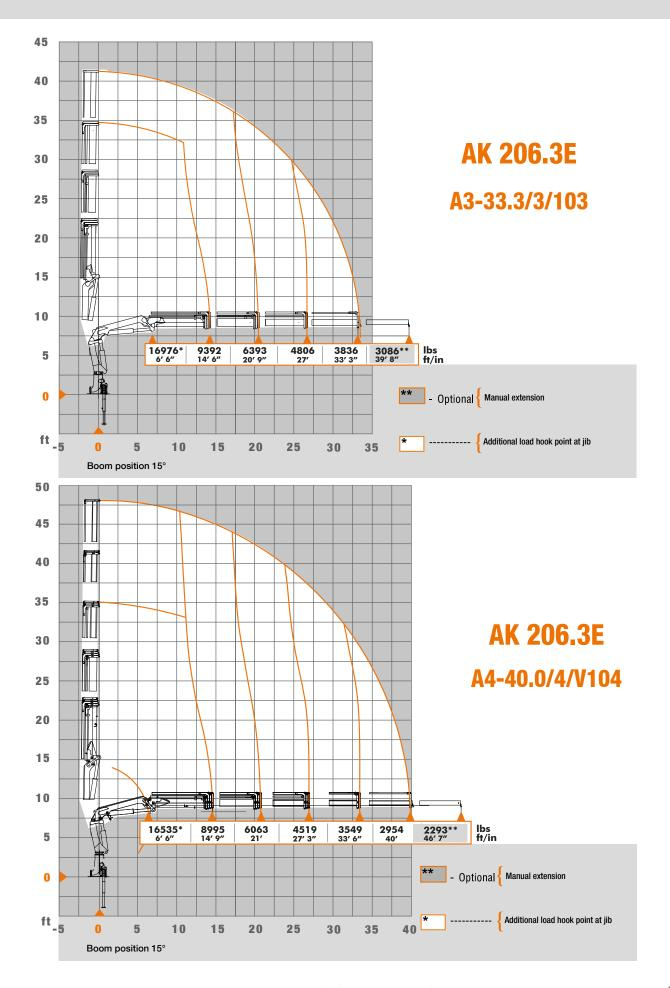


Load Diagrams

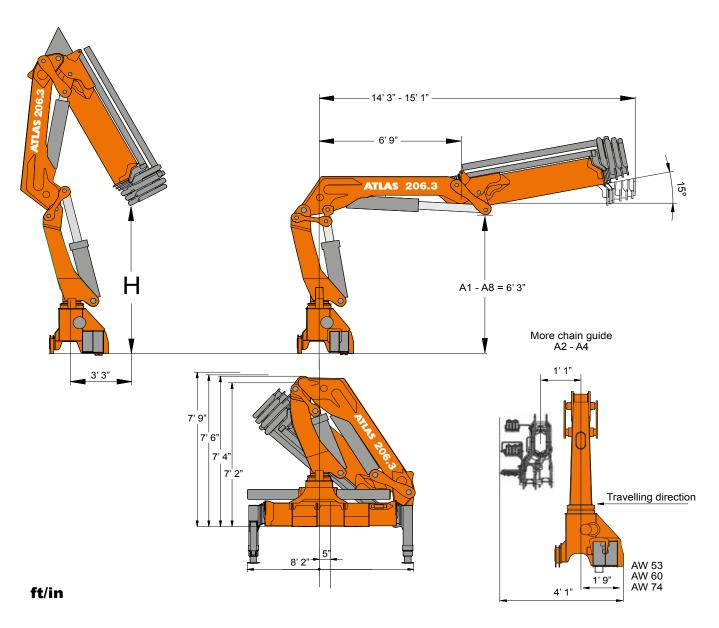




Load Diagrams



Dimensions



	AK 206.3E HO	1-HD4					
	Weight without stabilizer extensions and stabilizer legs	Н	Operating pressure	Oil supply amount	Swivel range	Swivel moment	Lifting moment
		1	-				
Type	lbs	ft/in	psi	gal/min		tonf ft	tonf ft
Type	lbs	ft/in	psi	gal/min		tonf ft	tonf ft
Type A1	lbs 4685	ft/in 8′	psi	gal/min		tonf ft	tonf ft
A1 A2			psi 	gal/min 11.9	410°	tonf ft	
A1	4685	8′	-		410°		71.7

Simple basic unit for loadhook work

Control options

Radio remote control provides the operator with the highest degree of security when controlling the loading crane. In order to guarantee precise, efficient and rational work, the operator can choose from a large number of designs and models.

HBC - Radio remote controls



Spectrum 2 - with 3 cross levers

ABITRON – Radio remote controls



Nova XL - with 3 cross levers

All kinds of wireless link control are also available with a linear lever and a display. See Radio control brochure.

Control options

Radio remote control provides the operator with the highest degree of security when controlling the loading crane. In order to guarantee precise, efficient and rational work, the operator can choose from a large number of designs and models.

ATLAS – Radio remote controls



ATLAS J3 - with 3 cross levers



Seat on the column with a holder for radio remote control. Heatable shell seat upon request.



EL - HMS Hand lever control, optional

All kinds of wireless link control are also available with a linear lever and a display. See Radio control brochure.



GANDERKESEE FACTORY

Atlas GmbH Atlasstraße 6 D-27777 Ganderkesee, Germany

Tel.: +49 (0) 4222 954 0 Fax: +49 (0) 4222 954 220 E-mail: info@atlasgmbh.com www.atlasgmbh.com

VECHTA FACTORY

Atlas GmbH Theodor-Heuss-Str. 3 D-49377 Vechta Germany

T: +49 (0) 4441 954 0 F: +49 (0) 4441 954 299 E-mail: info@atlasgmbh.com www.atlasgmbh.com







ATIAN

DELMENHORST FACTORY

Atlas GmbH Stedinger Straße 324 D-27751 Delmenhorst Germany

T: +49 (0) 4221 49 10 F: +49 (0) 4221 49 14 43 E-mail: info@atlasgmbh.com www.atlasgmbh.com

ATLAS CRANES UK LTD NATIONAL SALES & SERVICE FACILITY

Wharfedale Road, Euroway Trading Est. Bradford, England BD4 6SL United Kingdom

T: +44 8444 99 66 88 F: +44 1274 65 37 85 E-mail: atlasuk@atlasgmbh.com www.atlas-cranes.co.uk

www.atlasgmbh.com

206.3E-US (1) Effective date: 11/2016. Product specifications and prices are subject to change without notice or obligation. The photographs and/or drawings in this document are for illustrative purposes only. Refer to the appropriate Operator's Manual for instructions on the proper use of this equipment. Failure to follow the appropriate Operator's Manual when using our equipment or to otherwise act irresponsibly may result in serious injury or death. The only warranty applicable to our equipment is the standard written warranty applicable to the particular product and sale and Atlas makes no other warranty, express or implied. The only warranty applicable to our equipment is the standard written warranty applicable to the particular product and sale and Atlas makes no other warranty, express or implied. Product and services listed may be trademarks, service marks or trade-names of Atlas GmbH and/or its subsidiaries. All rights are reserved. Atlas® is a registered trademark of Atlas GmbH. Copyright © 2010 Atlas GmbH.

Ref. no.: 6187125-11/16





www.atlasgmbh.com

ATLAS GmbH
CRANES
Atlasstraße 6
D-27777 Ganderkesee, Germany
T: +49 (0) 4222 954 0
Fax: +49 (0) 4222 954 220
info@atlasgmbh.com